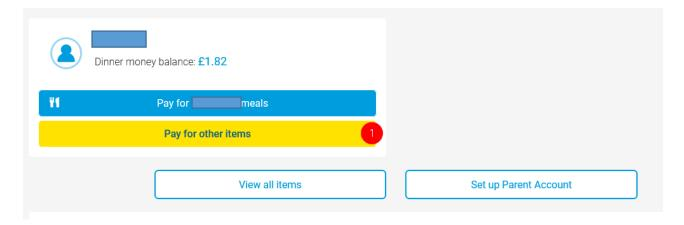
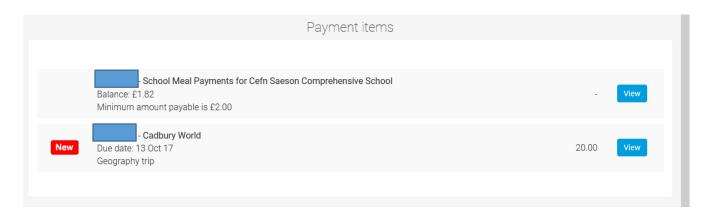
How to Pay for School Trip

Once you have returned the SV2 to your school, you will then be assigned to the school trip

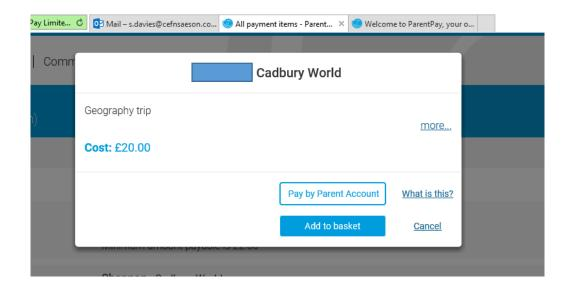
Step 1. Click on Pay for Other Items



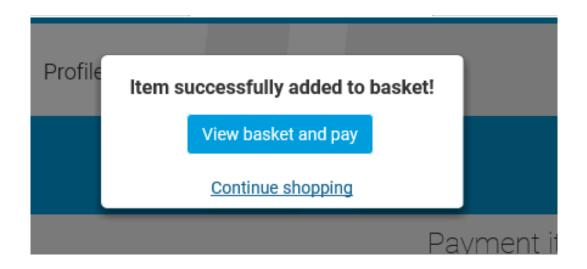
Step 2. View the trip you wish to pay for



Step 3. Add the trip to Basket



Step 4. View basket and Pay



Step 5. If you have not added your card details then you must add them first. If you have already added your details you can click on *Pay Now*. The payment should then go through. You will then receive an email stating that the payment was Successful.

